
**AMAi** 

© design by Dirk Wynants

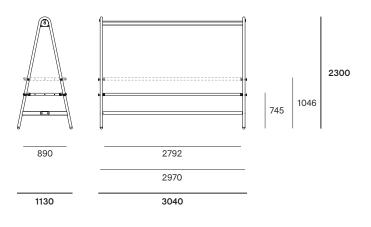
Distributeur : Reactiv Office Design 1219 Châtelaine (GE) Tel: +41 (0)22 797 05 12 contact@rod-design.ch

extremis<sup>®</sup>



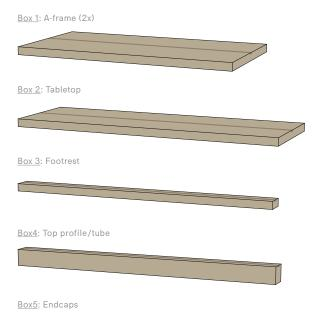
### **Dimensions**

The AMAi is available in one dimension



### **Box dimensions**

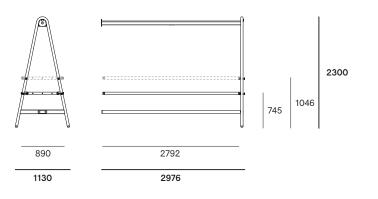
The AMAi comes in 6 boxes



Box dimensions (mm)		L	w	н	Qty	Volume (m3)	Gross weight (kg)	Net weight (kg)	Packaging weight (kg)
Powder coated version	Box 1	2350	1200	84	2	0,47	42,20	32,20	10,00
(with powder coated tabletop)	Box 2	2900	940	84	1	0,23	54,30	52,30	2,00
	Box 3	2900	190	70	1	0,04	10,70	9,50	1,20
	Box 4	2915	180	150	1	0,09	18,90	16,90	2,00
	Box 5	200	150	90	1	0,01	2,90	2,80	0,10
					Total:	0,84	129,00	113,70	15,30
Galvanized version	Box 1	2350	1200	84	2	0,47	42,20	32,20	10,00
(with powder coated tabletop)	Box 2	2900	940	84	1	0,23	54,30	52,30	2,00
	Box 3	2900	190	70	1	0,04	10,70	9,50	1,20
	Box 4	2915	180	150	1	0,09	11,90	9,90	2,00
	Box 5	200	150	90	1	0,01	2,90	2,80	0,10
					Total:	0,84	122,00	106,70	15,30

## **Extension module**

The extension module is available in one dimension



## **Box dimensions**

The extension module comes in 5 boxes Box 1: A-frame (1x) 1 Box 2: Tabletop ſ Box 3: Footrest Box4: Top profile/tube

Box6: Mounting kit extension

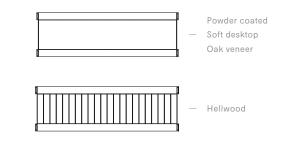
Box dimensions (mm)		L	w	н	Qty	Volume (m3)	Gross weight (kg)	Net weight (kg)	Packaging weight (kg)
Powder coated version	Box 1	2350	1200	84	1	0,24	21,10	16,10	5,00
(with powder coated tabletop)	Box 2	2900	940	84	1	0,23	54,30	52,30	2,00
	Box 3	2900	190	70	1	0,04	10,70	9,50	1,20
	Box 4	2915	180	150	1	0,09	18,90	16,90	2,00
	Box 6	200	150	90	1	0,01	1,10	1,00	0,10
					Total:	0,61	106,10	95,80	10,30
Galvanized version	Box 1	2350	1200	84	1	0,24	21,10	16,10	5,00
(with powder coated tabletop)	Box 2	2900	940	84	1	0,23	54,30	52,30	2,00
	Box 3	2900	190	70	1	0,04	10,70	9,50	1,20
	Box 4	2915	180	150	1	0,09	11,90	9,90	2,00
	Box 6	200	150	90	1	0,01	1,10	1,00	0,10
					Total:	0,61	99,10	88,80	10,30

### **Tabletop options**

The tabletop is available in one dimension There are multiple material options for the tabletop center plate

Gross Packaging Net Tablatan contar platas - **:** -- **|** -- **|** -- **|** -- **|** -- **|** -- **|** -- **|** -- **|** -- **|** -- **|** -- **|** -- **|** -- **|** -- **|** -- **|** -- **|** -- **|** -- **|** -- **|** -- **|** -- **|** -- **|** -- **|** -- **|** -- **|** -- **|** -- **|** -- **|** -- **|** -- **|** -- **|** -- **|** -- **|** -- **|** -- **|** -- **|** -- **|** -- **|** -- **|** -- **|** -- **|** -- **|** -- **|** -- **|** -- **|** -- **|** -- **|** -- **|** -- **|** -- **|** -- **|** -- **|** -- **|** -- **|** -- **|** -- **|** -- **|** -- **|** -- **|** -- **|** -- **|** -- **|** -- **|** -- **|** -- **|** -- **|** -- **|** -- **|** -- **|** -- **|** -- **|** -- **|** -- **|** -- **|** -- **|** -- **|** -- **|** -- **|** -- **|** -- **|** -- **|** -- **|** -- **|** -- **|** -- **|** -- **|** -- **|** -- **|** -- **|** -- **|** -- **|** -- **|** -- **|** -- **|** -- **|** -- **|** -- **|** -- **|** -- **|** -- **|** -- **|** -- **|** -- **|** -- **|** -- **|** -- **|** -- **|** -- **|** -- **|** -- **|** -- **|** -- **|** -- **|** -- **|** -- **|** -- **|** -- **|** -- **|** -- **|** -- **|** -- **|** -- **|** -- **|** -- **|** -- **|** -- **|** -- **|** -- **|** -- **|** -- **|** -- **|** -- **|** -- **|** -- **|** -- **|** -- **|** -- **|** -- **|** -- **|** -- **|** -- **|** -- **|** -- **|** -- **|** -- **|** -- **|** -- **|** -- **|** -- **|** -- **|** -- **|** -- **|** -- **|** -- **|** -- **|** -- **|** -- **|** -- **|** -- **|** -- **|** -- **|** -- **|** -- **|** -- **|** -- **|** -- **|** -- **|** -- **|** -- **|** -- **|** -- **|** -- **|** -- **|** -- **|** -- **|** -- **|** -- **|** -- **|** -- **|** -- **|** -- **|** -- **|** -- **|** -- **|** -- **|** -- **|** -- **|** -- **|** -- **|** -- **|** -- **|** -- **|** -- **|** -- **|** -- **|** -- **|** -- **|** -- **|** -- **|** -- **|** -- **|** -- **|** -- **|** -- **|** -- **|** -- **|** -- **|** -- **|** -- **|** -- **|** -- **|** -- **|** -- **|** -- **|** -- **|** -- **|** -- **|** -- **|** -- **|** -- **|** -- **|** -- **|** -- **|** -- **|** -- **|** -- **|** -- **|** -- **|** -- **|** -- **|** -- **|** -- **|** -- **|** -- **|** -- **|** -- **|** -- **|** -- **|** -- **|** -- **|** -- **|** -- **|** -- **|** -- **|** -- **|** -- **|** -- **|** -- **|** -- **|** -- **|** -- **|** -- **|** -- **|** -- **|** -- **|** -- **|** -- **|** -- **|** -- **|** -- **|** -- **|** -- **|** -- **|** -- **|** -- **|** -- **|** -- **|** -- **|** -- **|** -- **|** -- **|** -- **|** -- **|** -- **|** -- **|** -- **|** -- **|** -- **|** -- **|** -- **|** -- **|** -- **|** -- **|** -- **|** -- **|** -- **|** -- **|** -- **|** -- **|** -- **|** -- **|** -- \_

labletop center plates	Weight (kg)	weight (kg)	Weight (kg)
Powder coated	54,30	52,30	2,00
Hellwood	144,00	142,00	2,00
Soft desktop (indoor)	54,30	52,30	2,00
Oak veneer (indoor)	54,30	52,30	2,00




# Outdoor/indoor lighting & electricity module

### **Box dimensions**

The lighting & electricity module is available in one dimension

2 dimmable <u>LED lights</u> in the centre of the profile Color temperature of 3000K (warm white) Beam angle of 50° 1380 mA / 46 W / 50-60 Hz / IP54 The lighting & electricity module comes in 1 box

Box 7: lighting & electricity module



Types of electrical plu	ıgs				Type of USB module
Shuko	United states	\\$ \$ United Kingdom	Switzerland	I I Japan	USB
Europe type F	Туре В	Type G	Type J	Туре А	USB C

# Indoor lighting & electricity module

Each lighting & electricity module is available in one dimension

1 dimmable <u>LED light</u> in the centre of the profile Color temperature of 3000K (warm white) Beam angle of 50° 1380 mA / 46 W / 50-60 Hz / IP20 Europe: 220 V / US: 120 V / Japan: 100 V

<u>Electrical Plug</u> 16 A — 250 V

<u>USB & USBC module</u> 3 A — 5 V — 15 W

## **Box dimensions**

The lighting & electricity modules come in 1 box each

Box 8: lighting & electricity module

Lighting, electricity & usb module With LED lights, 2 sockets & 2 usb ports (1 of each left & right) dimmable button 11 🕄 0 ) II 1740 Gross Net Packaging Box dimensions (mm) L W н Qty Volume (m3) weight (kg) weight (kg) weight (kg) 2825 120 85 0,03 Indoor lighting & electricity module Box 8 17,00 15,00 2,00 1 Types of electrical plugs Type of USB module

Image: ShukoImage: United statesImage: United KingdomImage: SwitzerlandImage: Image: Image: United KingdomShukoUnited statesUnited KingdomSwitzerlandJapanEurope type FType BType GType JType A		.,,,,,,,,,,,,,,,,,,,,,,,,,,,,,,,,,,,,,,	50				.,,,,,,,,,,,,,,,,,,,,,,,,,,,,,,,,,,,,,,
	ſ	Shuko	United states	United Kingdom	Switzerland	Japan	USB

## **Connection cable**

The connection cable is available in one dimension

Connection cable Female - free end PVC cable H05VV-F Length 5 m

250 V — 20 A — 4 kV — IP66/68



## **Box dimensions**

The connection cable comes in 1 box

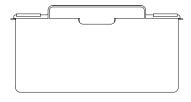
Box 9: connection cable

Box dimensions (mm)		L	w	н	Qty	Volume (m3)	Gross weight (kg)	Net weight (kg)	Packaging weight (kg)
Connection cable	Box 9	200	140	140	1	0,01	2,20	2,00	0,20

150

## Add-on table

The add-on table is available in one dimension





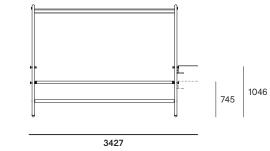
516 888

934



U







### **Box dimensions**

The add-on table comes in 1 box

#### Box 10: Add-on table

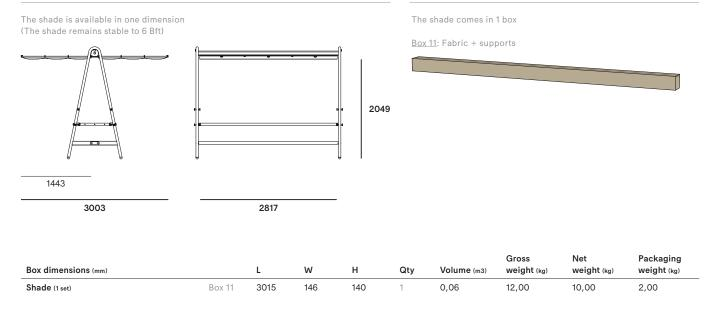


Box dimensions (mm)		L	W	н	Qty	Volume (m3)	Gross weight (kg)	Net weight (kg)	Packaging weight (kg)
Add-on table	Box 10	940	475	150	1	0,07	13,50	12,80	0,70

## Shade

## **Box dimensions**

**Box dimensions** 



## Market shade

The market shade is available in one dimension The market shade comes in 1 box (The market shade remains stable to 6 Bft) Box 12: Fabric + supports 270 2049 1443 3003 2817 Gross Net Packaging Box dimensions (mm) L w н Qty Volume (m3) weight (kg) weight (kg) weight (kg) Market shade (1 set) Box 12 3015 146 140 1 0,06 13,00 11,00 2,00

## Screenholder

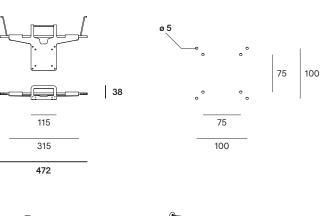
The screenholder is available in one dimension

Vesa connection for computer monitor, not for a television

### Box dimensions

The screenholder comes in 1 box

Box 13: screenholder







Box dimensions (mm)		L	W	н	Qty	Volume (m3)	Gross weight (kg)	Net weight (kg)	Packaging weight (kg)
Screenholder	Box 13	400	300	100	1	0,01	1,50	1,30	0,20

**Box dimensions** 

# **Tabletop fixation**

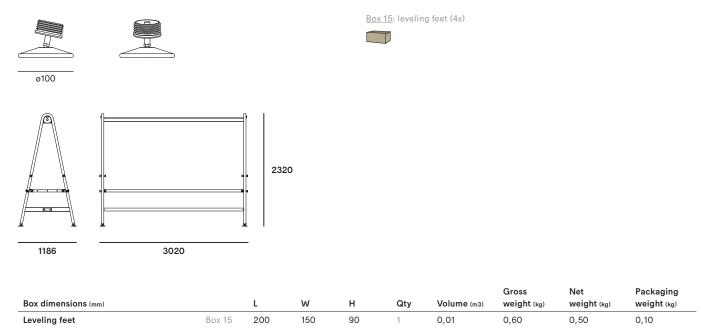
The tabletop fixation is available in one dimension The tabletop fixation comes in 1 box Box 14: tabletop fixation (2x) -153 70 Packaging Gross Net Box dimensions (mm) L W н Qty Volume (m3) weight (kg) weight (kg) weight (kg) Tabletop fixation Box 14 200 150 90 0,01 0,30 0,20 0,10 1

## Leveling feet

The leveling feet is available in one dimension

# Box dimensions

The leveling feet comes in 1 box



## Floor fastening

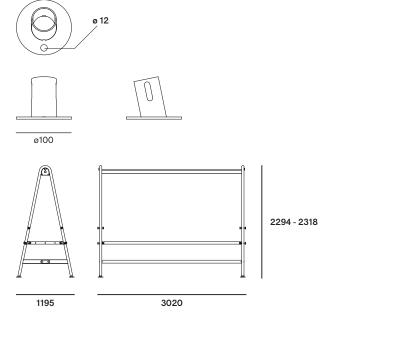
The floor fastening is available in one dimension

The height of the floor fastening can also be adjusted.

### Box dimensions

The floor fastening comes in 1 box

Box 16: floor fastening (4x)





Box dimensions (inch)		L	W	н	Qty	Volume (m3)	Gross weight (kg)	Net weight (kg)	Packaging weight (kg)
Floor fastening	Box 16	200	150	90	1	0,01	0,70	0,60	0,10

### Colors

A-frame, endcaps &	top profile/tube	Tabletop centr	eplate	Tabletop side µ	profiles
	us white (RAL9018) red powder coating		Papyrus white (RAL9018) Structured powder coating		Papyrus white (RAL9018) Structured powder coating
	(RAL9005) red powder coating		Black (RAL9005) Structured powder coating		Black (RAL9005) Structured powder coating
	e <b>r brown (RAL8004)</b> red powder coating		Copper brown (RAL8004) Structured powder coating		Copper brown (RAL8004) Structured powder coating
Galvar	nized steel		Hellwood	Shade fabric	
Footrest			Oak veneer Indoor use only		White High-tech polyester
Stainle	ess steel 316		Soft desktop Indoor use only		
Galvar	nized steel				



Materials	Key facts	Thickness	Layer thickness	Density	In/outdoor	Water	UV color fastness	Flame retarding
		mm	micron					
Structured powder coated stainless steel A-frame	<ul> <li>Easy to clean</li> <li>Stainless steel (for protection against rust), then powder coated</li> <li>More scratch-resistant than non structured powder coating</li> </ul>	2	50 - 100	8,00 10 <sup>3</sup> kg/m <sup>3</sup>	Outdoor & indoor	n.a.	Very good: color can fade to some extent when expo- sed to UV	NEN- -EN13501- 1 A1 *
Hot dip galvanized steel A-frame, top tube, footrest & endcaps	<ul> <li>Most durable method for protecting metal from rusting</li> <li>Protective layer</li> <li>Very long life span</li> <li>100% recyclable</li> <li>Cradle to Cradle Certified<sup>™</sup></li> </ul>	2	50 - 100	7,50 10 <sup>3</sup> kg/m <sup>3</sup>	Outdoor & indoor	n.a.	Very good, galvanization will however become less shiny when used outdoors	NEN- -EN13501- 1 A1 *
Structured powder coated aluminium tabletop side profiles & top profile	<ul> <li>A technique of applying dry paint to a part</li> <li>Electrostatically charged and sprayed onto the object</li> <li>More scratch-resistant than non structured powder coating</li> </ul>	2-10	50 - 100	2,70 10 <sup>3</sup> kg/m <sup>3</sup>	Outdoor & indoor	n.a.	Very good: color can fade to some extent when expo- sed to UV	NEN -EN13501- 1 A2-s1 **
Structured powder coated ZnAIMg steel tabletop centreplate	<ul> <li>A technique of applying dry paint to a part</li> <li>Electrostatically charged and sprayed onto the object</li> <li>More scratch-resistant than non structured powder coated</li> </ul>	2	60	7,50 10 <sup>3</sup> kg/m <sup>3</sup>	Outdoor & indoor	n.a.	Very good: color can fade to some extent when expo- sed to UV	NEN-EN 13501-1 A2-s1 **
Hellwood tabletop centreplate	<ul> <li>Durability CLASS 1</li> <li>Carries the PEFC<sup>™</sup> label for durable forestry</li> <li>Feels comfortable in all weather conditions</li> <li>Advisable to oil the wood</li> </ul>	24	n.a.	+/- 600 kg/m <sup>3</sup>	Outdoor & indoor	n.a.	Untreated wood turns grey after a while	/
Oak veneer tabletop centreplate	<ul> <li>European oak</li> <li>Thin layer of real wood</li> <li>Environmental friendly processing</li> </ul>	1,5	n.a.	700 kg/m <sup>3</sup>	Indoor use only	n.a.	Discoloration when exposed to light	/
Soft desktop tabletop centreplate	<ul> <li>Furniture linoleum (4178 iron)</li> <li>Flexible</li> <li>Feels comfortable</li> </ul>	2	n.a.	2,10 kg/m <sup>3</sup>	Indoor use only	n.a.	Slight discoloration	/
Structured powder coated electro galvani- zed steel endcaps	<ul> <li>Easy to clean</li> <li>Electro galvanized (for extra protection against rust), then powder coated</li> <li>More scratch-resistant than non structured powder coating</li> </ul>	6	100	7,50 10 <sup>3</sup> kg/m <sup>3</sup>	Outdoor & indoor	n.a.	Very good: color can fade to some extent when expo- sed to UV	NEN- -EN13501- 1 A1 *
Stainless steel 316 footrest & shade structure	<ul><li>High rust resistance</li><li>Periodical maintenance required</li></ul>	2	n.a.	8,00 10 <sup>3</sup> kg/m <sup>3</sup>	Outdoor & indoor	n.a.	Very good	NEN- -EN13501- 1 A1 *
High-tech polyester fabric	<ul> <li>High UV resistance and ultra strong</li> <li>Low weight / high tear strength</li> <li>Long-term appearance</li> </ul>	0,37	n.a.	250 g/m <sup>3</sup>	Outdoor & indoor	Water column of 350 mm (EN 20811)	7/8 (ISO 105-B02)	/
LED light	<ul> <li>Color temperature of 3000K</li> <li>Beam angle of 50°</li> <li>1380 mA</li> <li>46 W</li> </ul>	n.a.	n.a.	n.a.	Outdoor & indoor		/	/

• 220 V - 50/60 Hz

 NEN-EN13501-1 A1
 Class A1 products will not contribute to fire in any stage, including fully developed fire. For this reason, they are assumed to be capable of satisfying all requirements of all lower classes as well.

 NEN-EN13501-1 A2-sl
 Satisfying the same criteria as class B for the SBI-test according to EN 13823. In addition, under conditions of a fully developed fire these products will significantly contribute to the fire load a fire growthwell.

AMAi - Technical sheet

### Good to know

- PEFC™ certified wood (Hellwood) originates from sustainably managed forests.
- Casambi Bluetooth electricity module
- Multiple tabletop center plate options.
- Patented

### Floor fastening

AMAi comes with an optional floor anchoring set: four steel plates to be fixed with bolts.

### F.A.Q.

#### Q: Do you need to oil the wood?

- A: Just like other types of wood, wood will gradually become rougher and start to turn grey as a consequence of exposure to the sun and rain. Small cracks and crevices can also appear as part of this process. We strongly advise everyone to treat the furniture with our Wood Protector. This 100% natural oil controls the moisture level within the wood, which makes the planks stay stable for longer, and the layer of oil also helps to prevent spilled liquids from being absorbed, so that stains tend to stay superficial. It is best to repeat this treatment at regular intervals.
- Q: How wind resistant is tha parasol?
- A: Tests in a wind tunnel have shown that the parasol withstands wind speeds up to 7 on the Beaufort scale. Still, it is best to close it sooner (from wind speed 6 is the rule of thumb).

### Warnings \Lambda

#### General

- Do not use any sharp tools to open the packaging
- We strongly advise against using power tools. Tripping hazard, mind your step.
- Do not put out cigarettes on the table.
- Not grafitti proof.
- Do not leave children unattended whilst playing on the table.
- To avoid danger of suffocation, keep plastic bags away from babies and children
- Colors can differ over years and from batch to batch.

#### Product

- Do not stand or jump on the table.
- Do not drag the table, but carry it with minimum 2 people. Anchoring the product has to be done by qualified
- people.
- For anchoring: use suitable bolts or screws from a specialized store depending on the material your terrace is made of.

#### Powder coating

- White powder coating requires more maintenance. Do not use abrasive scouring powders or scourers
- as they will scratch the surface. Color can fade to some extent when exposed to UV.
- Flame retarding NEN-EN13501-1 A2-sl -Satisfying the same criteria as Class B for the SBI-test according to EN13823. In addition, under conditions of a fully developed fire these products will nog significantly contribute to the fire load and fire growth.
- Dark colors can get very hot in sunny weather.

#### Galvanized steel

- Galvanization will become less shiny when used outdoors.
- Flame retarding NEN-EN13501-1 A1 Class A1

products will not contribute to fire in any stage, including fully developed fire. For this reason they are assumed to be capable of satisfying all requirements of all lower classes as well.

- Possible impurities in the immersion tank can cause black marks during galvanization, which are intrinsic to this industrial finishing technique.
- White marks on this zinc layer are also intrinsic to this procedure and will disappear when the furniture is put outdoors.
- This industrial finishing technique may result in a rougher surface. This is intrinsic to the process.

#### Wood

- When delivered, the wood is untreated.
- Wood is a natural material and its look is different for every slat, plank and tree.
- Wood will gradually become rougher and start to turn grey as a consequence of exposure to the sun and rain. We recommend oiling the wood at regular intervals depending from location and general weather conditions
- Clean regularly with mild detergent. Never use a high pressure cleaner as this will roughen the wood's smooth surface and irreparably damage the wood's fiber
- Thorough cleaning with Extremis Wood Cleaner.
- We strongly recommend that you treat your wood with wood protector to protect it from stains - small cracks and crevices can also appear as part of this process. We strongly advise everyone to treat the furniture with our Wood Protector.
- Stainless steel
- Very good UV color fastness
- Flame retarding: NEN-EN13501-1 A1 Class A1 products will not contribute to fire in any stage, including fully developed fire. For this reason, requirements of all lower classes as well.

### Watch out, stainless steel isn't entirely rustproof! Be sure to avoid contact with iron objects. If it does show signs of rust, clean with rust remover as quickly as possible.

#### High-tech polyester

- Shake or brush off loose dirt immediately. Do not use any aggressive detergents as they will
- remove the protective coating of the fabric. We strongly advise you not to use a high-pressure
- hose for cleaning.

#### Soft desktop For indoor use only.

- Spilt liquids such as coffee, tea, alcohol, etc. must be removed immediately.
- Remove ink stains with turpentine or white spirit. Repair any dull spots that may emerge with a Forbo Polish and polish with a worn green scouring pad.

#### Oak veneer

- For indoor use only.
- Spilt liquids such as coffee, tea, alcohol, etc. and even water should be removed immediately.
- Do not use abrasive cleaning agents or aggressive solvents.
- Do not use wax polish. Light will affect the colour of the veneer.
- Temperature and humidity can cause the veneer to
- shrink or expand Never place hot objects directly on the veneer.

they are assumed to be capable of satisfying all

The content of this document, in particular the mentioned models, is protected by copyrights and/or design rights. The present document and its content is communicated to you for information purposes only. Any partial or total reproduction or any other use without our prior written permission is strictly prohibited. This technical sheet remains subject to possible changes. All dimensions are in mm. unless mentioned otherwise. Extremis is not responsible for the errors in the documentation of products. All measurements are approximate and are provided for informational purposes only.

Tech sheet 20220203

Find maintenance instructions at the product care section of extremis.com for

Maintenance

#### POWDER COATED PARTS

- White powder coating obviously requires more maintenance.
- Clean stains with a magic eraser.

#### GALVANIZED PARTS

How to repair a damaged zinc layer.

#### SHADE FABRIC

- Shake or brush off loose dirt immediately
- Spray Extremis Multi Cleaner.
- Use a soft brush and make circular movements.
- Let the suds soak in for a moment.
- Rinse thoroughly to remove all soap residue Simply allow to dry.

### STAINLESS STEEL

- Clean regularly with a dry cloth and some stainless steel cleaner.
- WOOD
- Clean regularly with mild detergent.
- . Thorough cleaning with Extremis Wood Cleaner.
- Oil the wood with Extremis Wood Protector. We recommend oiling the wood at regular intervals depending from location and general weather conditions.
- In order to smoothen the surface again after a thorough cleaning, lightly sand your wood with 80 grit sanding paper or a sanding pad.

#### RECOMMENDED USE

For Extremis Wood protector:







- 1 to 2 wood care treatments



treatments

2 to 3 wood care